

Sauna doors

Thermory's top quality wood products have been on the market for 25 years. In addition to sauna material, prefabricated elements and accessories, our product range includes a reputable selection of sauna doors.

0

Both simple, classic solutions and more modern styles are available as standard.



You can find the perfect solution for your sauna room by combining various quality handles, door hinges and locks*.

*Locks can only be combined on Trendline doors.



100% REAL WOOD PRODUCTS



QUALITY MATERIALS

A wide range of wood species, profiles and finishes



INDUSTRY EXPERTS


We have delivered superior quality and unrivaled beauty for over 25 years



ENVIRONMENTALLY FRIENDLY

Wood from sustainably managed forests with chemical-free modification

Thermory thermo-aspen. Private sauna in Estonia. Photographer: Elvo Jakobson



Sauna doors

TRENDLINE

nze
nze
nze
nz(

FRAME 42 x 92





Aspen







Alder

8 MM TEMPERED GLASS









Bronze

Grey







LOCK Roller lock









Trendline with magnetic lock







Sauna doors

TRENDLINE SLIM

DIMENSIONS	FRAME	GLASS	HINGES/PCS.	GLASS OPTIONS
6 x 19	72 x 590 x 1890	520 x 1854	2	Grey/Bronze
7 x 19	72 x 690 x 1890	620 x 1854	2	Clear/Grey/Bronze
7 x 20	72 x 690 x 1990	620 x 1954	2	Clear/Grey/Bronze
7 x 21	72 x 690 x 2090	620 x 2054	2	Grey
8 x 19	72 x 790 x 1890	720 x 1854	2	Grey
8 x 20	72 x 790 x 1990	720 x 1954	3	Clear/Grey/Bronze
9 x 19	72 x 890 x 1890	820 x 1854	2	Grey
9 x 21	72 x 890 x 2090	820 x 2054	3	Grey

FRAME 42 x 72





Aspen





Thermo-aspen

Alder

8 MM TEMPERED GLASS







Clear Bronze



Grey

HINGES Abloy-Bronze





LOCK Roller lock









Trendline with magnetic lock








All pictures are illustrative. Actual products may differ in appearance as wood is a natural material – each piece is unique, just like us.

Sauna doors

CLASSIC

DIMENSIONS	FRAME	GLASS	HINGES/PCS.	GLASS OPTIONS
6 x 19	92 x 590 x 1890	520 x 1854	2	Clear/Grey/Bronze
7 x 19	92 x 690 x 1890	620 x 1854	2	Clear/Grey/Bronze
7 x 20	92 x 690 x 1990	620 x 1954	2	Clear/Grey/Bronze
8 x 19	92 x 790 x 1890	720 x 1854	2	Clear/Grey/Bronze
8 x 20	92 x 790 x 1990	720 x 1954	3	Clear/Grey/Bronze
9 x 19	92 x 890 x 1890	820 x 1854	2	Clear/Grey/Bronze
9 x 21	92 x 890 x 2090	820 x 2054	3	Grey

FRAME 42 x 92



Clear

Bronze

Grey





Sauna doors

CLASSIC SLIM

DIMENSIONS	FRAME	GLASS	HINGES/PCS.	GLASS OPTIONS
6 x 19	72 x 590 x 1890	520 x 1854	2	Clear/Grey/Bronze
7 x 19	72 x 690 x 1890	620 x 1854	2	Clear/Grey/Bronze
7 x 20	72 x 690 x 1990	620 x 1954	2	Clear/Grey/Bronze
8 x 19	72 x 790 x 1890	720 x 1854	2	Clear/Grey/Bronze
8 x 20	72 x 790 x 1990	720 x 1954	3	Clear/Grey/Bronze
9 x 19	72 x 890 x 1890	820 x 1854	2	Clear/Grey/Bronze
9 x 21	72 x 890 x 2090	820 x 2054	3	Grey

FRAME 42 x 72



Clear









Bronze





Grey

Sauna doors

PREMIUM

DIMENSIONS	FRAME	GLASS	HINGES/PCS.	GLASS OPTIONS
7 x 19	92 x 690 x 1890	620 x 1854	2	Clear/Grey/Bronze
7 x 20	92 x 690 x 1990	620 x 1954	2	Clear/Bronze
7 x 21	92 x 690 x 2090	620 x 2054	2	Clear
8 x 19	92 x 790 x 1890	720 x 1854	2	Clear/Grey/Bronze
8 x 20	92 x 790 x 1990	720 x 1954	3	Clear/Grey/Bronze
8 x 21	92 x 790 x 2090	720 x 2054	3	Bronze



Clear

Bronze

Grey







All pictures are illustrative. Actual products may differ in appearance as wood is a natural material – each piece is unique, just like us.

PREMIUM BLACK

DIMENSIONS	FRAME	GLASS	HINGES/PCS.	GLASS OPTIONS
7 x 19	92 x 690 x 1890	620 x 1854	2	Clear/Grey/Bronze
7 x 20	92 x 690 x 1990	620 x 1954	2	Clear/Bronze
7 x 21	92 x 690 x 2090	620 x 2054	2	Clear
8 x 19	92 x 790 x 1890	720 x 1854	2	Clear/Grey/Bronze
8 x 20	92 x 790 x 1990	720 x 1954	3	Clear/Grey/Bronze
8 x 21	92 x 790 x 2090	720 x 2054	3	Bronze

FRAME 42 x 92



Hardwood, painted black

8 MM TEMPERED GLASS



HINGESAbloy grey





LOCK Roller lock











All pictures are illustrative. Actual products may differ in appearance as wood is a natural material – each piece is unique, just like us.

SAUNA° by THERMORY.

DOOR MAINTENANCE

- 1. Before using the sauna, we recommend treating the wooden surfaces of the door with a treatment product meant for protecting wooden surfaces in a sauna.
- 2. Regularly check the condition of the hinges and lock fastenings. If necessary, tighten the hinge bolts or adjust the lock.
- 3. Avoid water constantly running on the door frame and excessive moisture.
- 4. Clean the door glass regularly using a glass cleaner. Avoid abrasive cleaning products that could damage the glass surface.

ADDITIONAL INFORMATION:

0

All Thermory doors come right-handed as standard but can be altered during installation.

0

Please contact our sales department for additional information about our prices and terms.

0


We also manufacture doors with frosted glass, special sizes and other made-to-order details on request.

Thermory's installation and maintenance instructions can be found on our website **www.thermory.com**.



Product sheet

Thermory aspen and thermo-alder. Private sauna in Estonia. Photographer: Elvo Jakobson



Thermory radiata pine. Private sauna in Estonia. Photographer: Elvo Jakobson



Thermory radiata pine. Private sauna in Estonia. Photographer: Elvo Jakobson









